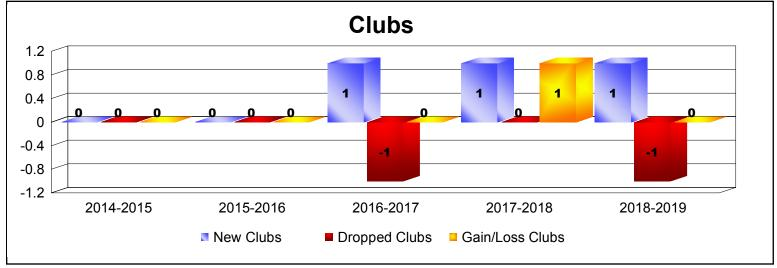
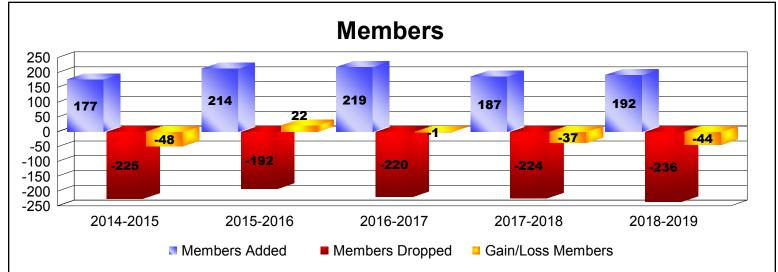
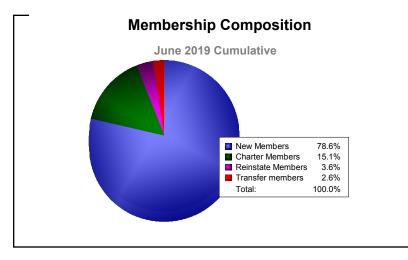
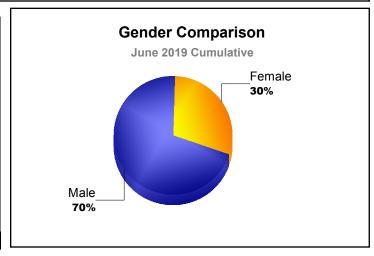
District 5M 2 As of June 2019 Cumulative

Year	New Clubs	Dropped Clubs	Gain/ Loss Clubs	New Members	Charter Members	Reinstate Members	Transfer Members	Total Member Added	Total Members Dropped	Gain/ Loss Members
2014-2015	0	0	0	164	1	4	8	177	-225	-48
2015-2016	0	0	0	202	0	8	4	214	-192	22
2016-2017	1	-1	0	172	22	10	15	219	-220	-1
2017-2018	1	0	1	151	25	4	7	187	-224	-37
2018-2019	1	-1	0	151	29	7	5	192	-236	-44
Average	1	0	0	168	15	7	8	198	-219	-22









MBR0065 Page 1 of 1 10/3/2019 3:06:43PM